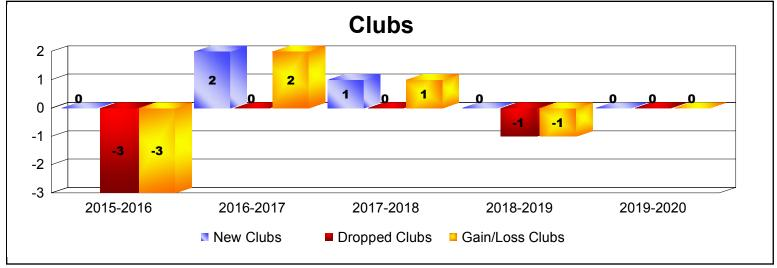
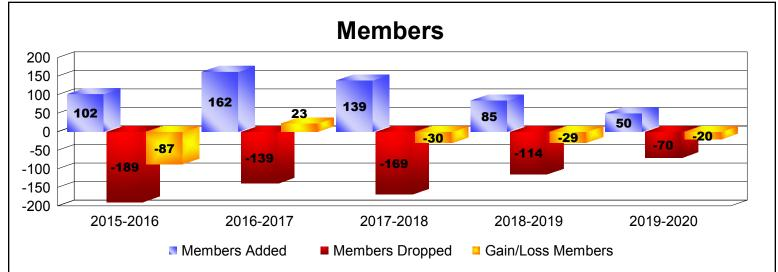
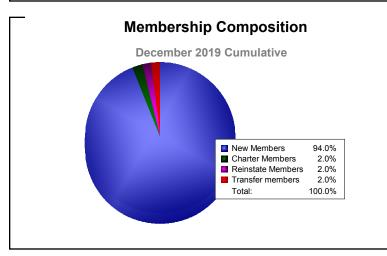
District 44 N

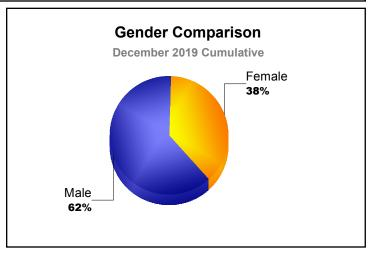
As of December 2019 Cumulative

Year	New Clubs	Dropped Clubs	Gain/ Loss Clubs	New Members	Charter Members	Reinstate Members	Transfer Members	Total Member Added	Total Members Dropped	Gain/ Loss Members
2015-2016	0	-3	-3	91	0	4	7	102	-189	-87
2016-2017	2	0	2	109	43	6	4	162	-139	23
2017-2018	1	0	1	109	21	1	8	139	-169	-30
2018-2019	0	-1	-1	74	1	7	3	85	-114	-29
2019-2020	0	0	0	47	1	1	1	50	-70	-20
Average	1	-1	0	86	13	4	5	108	-136	-29









MBR0065 Page 1 of 1 1/6/2020 4:31:54AM